











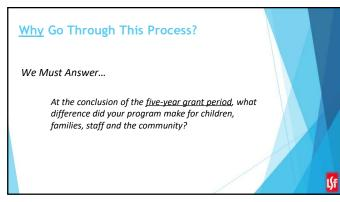


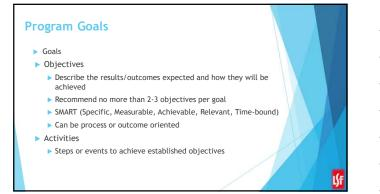
When to Develop Your Program Goals?


- Start Process 4-6 Months Before <u>Baseline Grant Application</u> is Due
- Allow Time To Engage Policy Council and Board
- Must Be Complete Before Grant Application is Presented For Approval


7
























- Monthly, review aggregated data to monitor progress and to look for overall trends.
- Utilize follow-up reports to assist with monitoring progress.
- Monthly education leadership team meetings to discuss data and updates on program goals.
- Center Directors share data and updates at center level staff meetings.
 Center Directors and teachers collaboratively discuss how to improve child outcomes.
- Teachers and Teacher Assistants review their classroom data to plan weekly lesson plans and individualization for the children.
- Mentor Coach utilizes the data to individualize coaching support.

Monitoring/Assessment Tools

- Teaching Strategies Gold-on-going child assessment data (3 checkpoints)
- Voluntary Pre-kindergarten Assessment (3x/year)
- ITERS/ECERS 2x/year
- CLASS assessments 2x/year
- Teacher Success Rubric 2x/year
- ▶ Frog Street Curriculum Fidelity Checklist 2x/year




Tips for Embracing Data As leaders, provide the vision and help staff understand the value and their role in data. Ingage staff at the beginning. A systematic monitoring process will ensure quality data. Provide professional development and follow-up support. Celebrate the improvements that data shows. Evaluate the monitoring process.

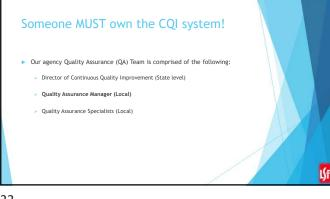
LSi







Continuous Quality Improvement by: Programs can ensure continuous quality improvement by: Using accurate data to inform the process and/or decision Insuring timely correction of compliance issues Including Service Area Staff, Policy Council Members, and Governing Body Members in the corresignt and correction process Insuring implementation of procedures that prevent recurrence of issues Including program goals in evaluation process



Ongoing Monitoring Plan ne construction and the second state of the









